Communications to the Editor

Total Synthesis of Ionophores. 6.1 Asymmetric Induction in the Permanganate-Promoted Oxidative Cyclization of 1,5-Dienes

David M. Walba,* Claire A. Przybyla, and Christopher B. Walker, Jr.

> Department of Chemistry and Biochemistry University of Colorado, Boulder, Colorado 80309-0215 Received March 12, 1990 Revised Manuscript Received April 18, 1990

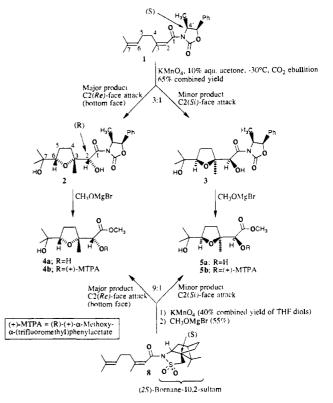
We and others have demonstrated the utility of the permanganate-promoted oxidative cyclization of 1,5-dienes for synthesis of structural fragments found in oxygenated natural products^{1a,b,2} and materials of medicinal importance.³ In the standard implementation of this reaction, a structurally complex product possessing four new tetrahedral stereocenters is created stereospecifically from a simple achiral diene precursor in a single transformation. Of course under these circumstances racemic product is produced. On the basis of mechanistic considerations, we felt that it would be possible to achieve enantioselectivity in the overall process by oxidation of a diene possessing a regio- and diastereoface-differentiating substituent at one of the terminal alkenyl carbons. Herein we report realization of this concept by demonstration of relative asymmetric induction in the oxidative cyclization of functionalized 2,6-dienoates.

As shown at the top of Scheme I, initial experiments were performed using the neroate diene system functionalized with the norephedrine-derived oxazolidone chiral auxiliary of Evans.⁴ Oxidation of enantiomerically enriched dienoate $1(4'S,5'R)^{5,6a,b}$ affords nonracemic THF diol products 2 and 3^{6a} in a 3:1 ratio⁷ and 65% total isolated yield, with the major diastereomer 2 resulting from attack of permanganate on the Re face of the con-jugated double bond. The structure of the major diastereomer was established unequivocally by single-crystal X-ray analysis of the major diastereomeric THF diol resulting from oxidation of racemic dienoate 1.8 This material may be considered to arise from initial attack of permanganate on the sterically least hindered face of the conjugated double bond if the auxiliary takes the

(5) The oxizolidone-functionalized dienoates were prepared by addition of a THF solution of the lithium salt of the oxazolidone to a THF solution of the corresponding acid chloride at -78 °C. The sultam-functionalized dienoates were prepared by addition of a toluene solution of the corresponding acid chloride to a toluene solution of the sodium salt of the bornane-10,2sultam at room temperature.

(6) (a) This compound showed spectral properties consistent with the given structure and (b) either an appropriate combustion analysis or an appropriate β exact mass spectrum

(7) The ratios of diastereomeric THF diol products produced in the cyclizations were determined by 'H NMR and/or HPLC analysis of the crude reaction mixtures



Scheme I. Oxidative Cyclization of Chiral Neroic Acid Imides

conformation shown in the diagrams (carbonyl groupings anti).

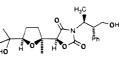
The relatively low diastereoselectivity observed is consistent with the observations of Evans in Diels-Alder reactions of oxazolidone-functionalized dieneophiles that Lewis acid catalysis, and presumably chelation, is required to obtain high face selectivity.9 In the permanganate oxidation, cyclization of 1 using zinc permanganate on silica gel¹⁰ in THF solvent afforded the same product ratio as the standard conditions indicated in Scheme I, and there is no evidence that such oxidations can be Lewis acid catalyzed.

Removal of the chiral auxiliary from diastereomers 2 and 3 with methoxymagnesium bromide gave enantiomerically enriched THF diol esters 4a and 5a, respectively.¹¹ While this process is complicated by formation of considerable amounts of rearranged products upon removal of the auxiliary,¹² clean samples of the nonracemic THF diols could be obtained in this way after chromatography (55% isolated yield).

(9) Evans, D. A.; Chapman, K. T.; Bisaha, J. J. Am. Chem. Soc. 1984, 106, 4261-4263.

(10) Wolfe, S.; Ingold, C. F. J. Am. Chem. Soc. 1983, 105, 1155. (11) Compounds 4a and 5a showed spectral properties identical with those exhibited by the fully characterized racemic THF diol ester formed upon oxidative cyclization of methyl neroate (Buswell, R. L. Ph.D. Thesis, University of Colorado at Boulder, 1987)

(12) The rearranged product from the minor diastereomer in the racemic series (3 racemic) was proven to possess the expected structure shown below by single-crystal X-ray analysis.



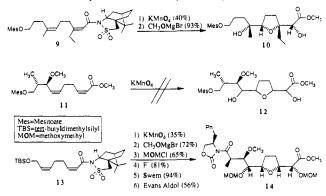
Evans has observed similar rearrangements of α -hydroxy carboximides: Evans, D. A.; Morrissey, M. M.; Dorow, R. L. J. Am. Chem. Soc. 1985, 107, 4346-4348.

⁽¹⁾ Previous papers in this series: (a) Walba, D. M.; Wand, M. D.; Wilkes, C. J. Am. Chem. Soc. **1979**, 101, 4396-4397. (b) Walba, D. M.; Edwards, M.C. M. C. J. Am. Chem. Soc. 1979, 101, 4396-4397. (b) Walba, D. M.; Edwards,
P. D. Tetrahedron Lett. 1980, 21, 3531-3534. (c) Walba, D. M.; Stoudt, G.
S. Tetrahedron Lett. 1982, 23, 727-730. (d) Walba, D. M.; Wand, M. D.
Tetrahedron Lett. 1982, 23, 4995-4998. (e) Walba, D. M.; Thurmes, W. N.;
Haltiwanger, R. C. J. Org. Chem. 1988, 53, 1046-1056.
(2) Weiler, L.; Spino, C. Tetrahedron Lett. 1987, 28, 731-734.
(3) Walba, D. M.; Stoudt, G. S. J. Org. Chem. 1983, 48, 5404-5406.
(4) Evans, D. A.; Bartroli, J.; Shih, T. L. J. Am. Chem. Soc. 1981, 103, 2127-2129.

²¹²⁷⁻²¹²⁹

⁽⁸⁾ Racemic compound 2, prepared from racemic 1, exhibited ¹H and ¹³C NMR and IR spectra identical with those of enantiomerically enriched 2 Racemic 2 was further characterized by single-crystal X-ray diffraction (it was not possible in our hands to obtain suitable crystals of enantiomerically enriched 2 for X-ray analysis) and shown to possess the relative stereochemistry indicated in Scheme I. Racemic and nonracemic 3 were characterized by H NMR and IR spectroscopy.

Scheme II. Oxidative Cyclization of Unsymmetrical Dienoates and Enantioselective Synthesis of an lonophore Fragment



The problems of low face selectivity and difficulty in removal of the chiral auxiliary are solved with Oppolzer's bornane-10,2sultam system.¹³ Thus, oxidation of dienoate 8,^{5,6a,b} functionalized with (2S)-bornane-10,2-sultam, gave a >9:1 mixture of diastereomers,⁷ from which the major diastereomer^{6a,b} could be readily isolated by flash chromatography in 38% yield. Treatment of this THF diol with CH₃OMgBr then gave a sample of nonracemic THF diol 4a (55%), shown to possess the 2R absolute configuration by correlation with the Mosher ester (4b) from authentic diol 4a prepared from enantiomerically enriched dienoate 1.14

Thus, the major diastereomer in oxidation of the bornane-10,2-sultam derived dienoate 8 results from attack on the Re face of the conjugated double bond. As expected, this is the same facial bias observed by Oppolzer in the osmylation of sultam-func-tionalized enoates.¹⁵ It must be pointed out, however, that the mechanism of the oxidative cyclization reaction is not known, the mass balance is never quantitative, and α -ketol byproducts are always produced, most likely from the same intermediate that leads to THF diol. Thus, the ratio of THF diol diastereomers is not necessarily a reflection of the face selectivity in the attack of permanganate on thee unsaturated system. Nevertheless, diastereofacial bias in initial attack of permanganate on the conjugated double bond to give a Mn(V) diester, followed by oxidative cyclization by the Sharpless-type mechanism previously suggested by us in the literature.^{1c,16} is certainly an attractive explanation of the observed results.

In order to further explore the scope of the asymmetric oxidative cyclization, we have studied the cyclization of dienoates 9,6a,b17 11^{6a,18} and 13,^{6a,18} as shown in Scheme II. Cyclization of the dienoate 9 proceeded similarly to that of dienoate 8, to give the expected 9:1 ratio of diastereomeric THF diols.⁷ The major diastereomer, assigned the structure resulting from Re-face attack

(13) Oppolzer, W.; Chapuis, C.; Bernardinelli, G. Helv. Chim. Acta 1984, 67. 1397-1401.

(14) The esters **4b** and **5b** were easily prepared regioselectively from diols **4a** and **5a**, respectively, by treatment of the diols with (R)-(+)- α -methoxy- α -(trifluoromethyl)phenylacetic acid in the presence of 1,3-dicyclohexyl-carbodiimide and (dimethylamino)pyridine. The ¹H NMR spectra of these esters proved nicely diagnostic of their structure. Thus, for example, the proton at C2 of ester 4b appears as a sharp singlet at δ 4.81, while the C2 proton of ester 5b appears as a sharp singlet at δ 4.85. In mixtures of these

esters, the resonances for the C2 protons are completely resolved. (15) Oppolzer, W.; Barras, J.-P. Helv. Chim. Acta 1987, 70, 1666–1675. (16) Walba, D. M.; DePuy, C. H.; Grabowski, J. J.; Bierbaum, V. M. Organometallics 1984, 3, 498-499.

(17) Dienoate 9 was prepared by coupling of the acid chloride of the corresponding dienoic acid with the bornane-10,2-sultam auxiliary as described in footnote 5. The acid was prepared by hydrolysis (KOH/MeOH) of the methyl dienoate, which was prepared by simple modification of the route given in ref 1b. All intermediates leading to dienoate 9 have been fully characterized.

(18) Dienoates 11 and 13 were prepared from hexadiyne. The tetrahedral stereocenters of dienoate 11 were introduced enantioselectively by means of standard Evans aldol chemistry (ref 4, for detailed experimental procedures used in our group see ref le), and the trigonal stereocenters of both 11 and 13 were introduced diastereoselectively by hydrogenation of triple bonds with 5% Pd/BaSO₄ poisoned with quinoline. All intermediates in the routes to dienoates 11 and 13, and materials in the route leading from 13 to 14, were characterized spectroscopically.

by analogy with the results presented above, was easily purified by flash chromatography and isolated in 40% yield.68,b Treatment of this material with CH₃OMgBr then gave enantiomerically pure THF diol 10 in good yield.^{6a,b} Compound 10 has the substitution pattern of the C ring of monensin, but of opposite absolute configuration.

Interestingly, oxidation of dienoate 11 with permanganate under our standard conditions gave no trace of THF diol 12. Apparently, the substitution at the allylic carbon remote from the dienoate carbonyl effectively shuts down oxidative cyclization in favor of other pathways (the only products isolated from this reaction, in 79% combined yield, were identified as diastereomeric mixtures of the two regioisomeric α -ketols resulting from attack of permanganate at the conjugated double bond). A product possessing the substitution pattern present in THF diol 12, however, could easily be obtained by diastereoselective oxidative cyclization of dienoate 13, followed by straightforward elaboration as shown in Scheme II to give THF diol derivative 14.6a,19

Acknowledgment. We thank the National Science Foundation (Grant No. CHE80-11391) and the National Institutes of Health (Grant No. GM31215 and GM31051) for financial support of this work, and we especially thank the A. P. Sloan Foundation, the Camille and Henry Dreyfus Foundation, Inc., Monsanto Agricultural Products Co., and Displaytech, Inc., for gifts of unrestricted money which made this work possible.

(19) The face selectivity in the oxidative cyclization of dienoate 13 was assigned by analogy to that for the neroate system, and the relative stereochemistry of the aldol process was assigned by analogy with similar Evans aldol processes.

Photoluminescence of [Pt^{II}(4,7-diphenyl-1,10-phenanthroline)(CN)₂] in Solution

Horst Kunkely and Arnd Vogler*

Institut für Anorganische Chemie der Universität Regensburg Universitätsstrasse 31, D-8400 Regensburg, FRG Received December 22, 1989

Aromatic molecules are well-known to undergo excited-state dimerization in solution.^{1,2} Under suitable conditions the formation of excited dimers (excimers) can be monitored by the simultaneous appearance of the monomer and excimer luminescence. With regard to coordination compounds, Pt^{II} complexes are promising candidates for the observation of emissive monomers and excimers.^{3,4} Unfortunately, the majority of mononuclear Pt^{II} complexes are not luminescent in fluid solution. This seems to be associated with the presence of low-energy dd states. The few mononuclear Pt^{II} complexes that are indeed luminescent in solution⁵⁻⁹ emit from intraligand (IL) $\pi\pi^*$ or metal to ligand charge transfer (MLCT) states. In addition to these mononuclear com-

(2) Birks, J. B. The Photophysics of Aromatic Molecules; Wiley and Sons: New York, 1970. (3) An excimer of $[Pt(o-phen)_2]^{2+}$ in the solid state has been reported

recently.4

(4) Miskowski, V. M.; Houlding, V. H. Inorg. Chem. 1989, 28, 1529.
 (5) Ballardini, R.; Varani, G.; Indelli, M. T.; Scandola, F. Inorg. Chem. 1986, 25, 3858.

(6) Ballardini, R.; Gandolfi, M. T.; Balzani, V.; Kohnke, F. H.; Stoddart,

(6) Balardini, K.; Gandolli, M. 1.; Balzani, V.; Konnke, F. H.; Stoddart, J. F. Angew. Chem., Int. Ed. Engl. 1988, 27, 692.
(7) (a) Maestri, M.; Sandrini, D.; Balzani, V.; Chassot, L.; Joliet, P.; von Zelewski, A. Chem. Phys. Lett. 1985, 122, 375. (b) Barigelletti, F.; Sandrini, D.; Maestri, M.; Balzani, V.; von Zelewsky, A.; Chassot, L.; Jolliet, P.; Maeder, U. Inorg. Chem. 1988, 27, 3644.
(8) (a) Zuleta, J. A.; Chesta, C. A.; Eisenberg, R. J. Am. Chem. Soc., in press. (b) Zuleta, J. A.; Burberry, M. S.; Eisenberg, R. Coord. Chem. Rev., in press.

in press. (9) Che, C.-M.; Wan, K.-T.; He, L.-Y.; Poon, C.-K.; Yam, V. W.-W. J. Chem. Soc., Chem. Commun. 1989, 943.

⁽¹⁾ Förster, T. Angew. Chem., Int. Ed. Engl. 1969, 8, 333